SPACE

FROM 1,000 SQ FT OF • CONTEMPORARY WORKSPACE

SHINE

#LIGHTBOX



SWITCHED

Amazing space which can be configured to suit start-ups, SME's and big businesses

The Lightbox is a landmark office building at the Southern Gateway to Bracknell.
Part of a fast growing business community in the town, the building sits alongside world class companies including Fujitsu, Waitrose, Hitachi and Panasonic. The layout of the building offers great opportunity to grow.

ON







EARLY STAGE TECH FOUNDER



STARTUP



LARGE COMPANY



NON-PROFIT



SERVICE PROVIDER



SMALL BUSINESS




REMOTE TEAM







The building is an exciting and inspiring place to work. You arrive into an impressive large atrium with a feature triple tier staircase and interesting features all around, including vaulted ceilings and exposed concrete columns which together create a fresh and modern look and feel.



"We love it here. The space is open, relaxing, and all the tenants are very friendly. Small touches like the ping pong tournament and Lightbox branded bikes to hire make the space an enjoyable place to be. We would highly recommend to anyone looking for space in Bracknell."

Laura Watt - Manager, Robert Walters



FLEXIBLE



VAULTED CEILING

& feature lighting on 2nd floor FLOOR TO CEILING GLAZING TRIPLE
HEIGHT
RECEPTION

with concierge service

EXPOSED SERVICE DESIGN

on upper floors

KITCHEN/ BREAKOUT AREA

with table football

119 CAR SPACES (1:260)

> with planning permission for additional spaces





RAISED FLOOR



2 X REFURBISHED PASSENGER LIFTS



CONCIERGE



SECURITY



1,000 - 31,300 SQ FT UNITS



24 HOUR ACCESS



AIR CONDITIONING



BUILDING BIKES AND STORAGE



SHOWER FACILITIES



PRIVATE GARDEN .



CLEANING



KITCHEN AREA



MEETING FACILITIES



FREE WI-FI



CAR PARKING



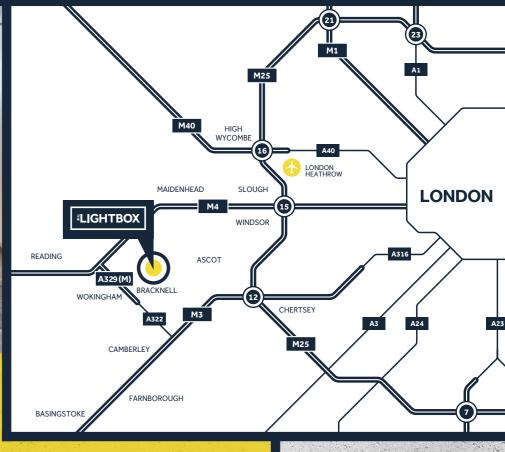
LED LIGHTING












POSTCODE RG128FB

BUSINESS

The Lightbox is a short walk or bike ride from the town centre and the Lexicon retail quarter, featuring two flagship stores; Fenwicks and Marks & Spencer, along with other well-known brands such as Primark, H&M, Cath Kidson and Super Dry.

Eating out is also great experience, whether at The Real Greek, Wagamama, Gourmet Burger or Bill's to name a few. Experience the new 12-screen cinema, featuring Berkshire's first 4DX film showings.



Bracknell has a highly skilled and affluent catchment area which boasts excellent leisure and educational facilities as well as access to the beautiful surrounding countryside. The town provides easy access to Heathrow and Gatwick airports, and a commuter train service facilitates access to Clapham Junction, London Waterloo and Reading.



















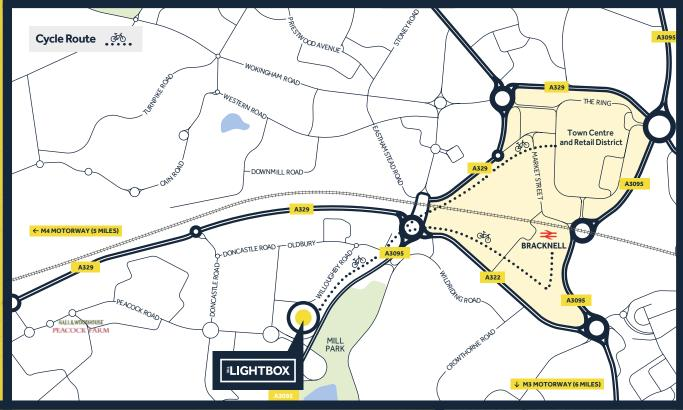




POSTCODE: RG12 8FB

Get on your bike! Make use of our Box Bikes to spin your way to The Lexicon or train station, or just escape your desk.





Connectivity to the building by road, rail, bike is excellent with quick access to the property from 3 exits off the A329M leading to the M4 (5 miles) and directly onto Mill Lane leading to the M3 (6 miles). The town centre is a 10 minute walk or use your bike and take the many cycle routes around the town.



Bracknell Train Station - 10 mins



Or use one of the Box Bikes to take you around the town. Bracknell Train Station - 5 mins



M3 - 6 miles (10 mins)

M4 - 5 miles (7 mins)

M25 - 22 miles (24 mins)

Bracknell Train Station - 1.5 miles

(3 mins)



Bracknell to Reading - 22 mins

Bracknell to Waterloo - 1 hr

Bracknell to Paddington - 1 hr 6 mins



Heathrow - 21 miles (34 mins)





Lucy Kirkup lucy@pagehardyharris.co.uk